Weeks:____

Term ____


Interruptions

By Bronwen Scarffe & Diane Snowball

adults doing?	Vocabulary: Beg your pardon
adults doing?	Baa youn pandan
d the adults?	Excuse me
nk the children were interrupting the adults?	fairy
n really see the things they said they saw?	giant
	troll
	ghost
	bunyip
	meanie
	interruptions
Activities	s: Week:
Look at the cover. Discuss what the	Read book.
	 Stencil - word sequencing
	 Write - a description of one of the
	characters. Illustrate it.
	Read book
	Discuss favourite part of the story.
-	• Draw favourite part of story. Write
 Stencil - Match the people to the characters. 	about it.
Read book.	 Read book.
• Look at the rhyming words in the story.	• Stencil - Write a new version of the
	story. Put it together as a new class
	Interruptions book.
	Read book
	Stencil - Comprehension
•	
. .	
	Read book
	 Stencil - sentence sequencing
• Stench - close passage	• Stellen sentence sequencing
Activities:	
n:	
	 Activities, etc real or make believe? Look at the cover. Discuss what the book may be about. Predict story. Read story. Ask questions. Stencil - Sequence the story using the illustrations and/or words. Read book Talk about the people in the book and the characters found with them. Stencil - Match the people to the characters. Read book. Look at the rhyming words in the story. Stencil - Match the rhyming words found in the story.

I beg your pardon, _____ there's a _____ your

Page ____



Page _____

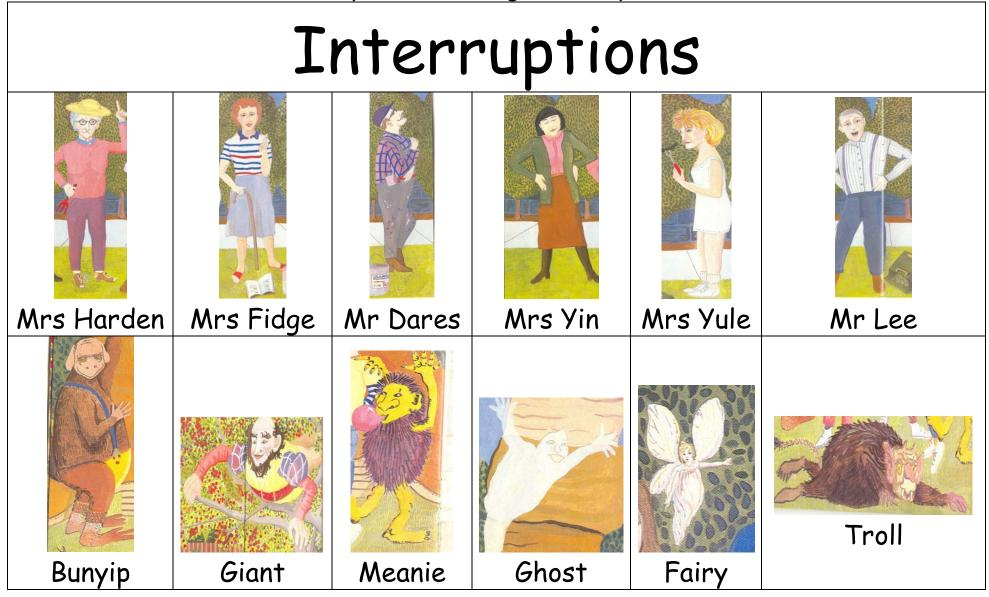
Sequencing:



Cut and paste these pictures in the correct order in your book.

© www.teachyourchildrenwell.com.au

Match the people in the story to the characters found with them. Cut and paste them together in your book.



© www.teachyourchildrenwell.com.au

Match the rhyming words in the story by cutting and pasting them together into your book.

Interruptions		
bin Mrs Harden		
tree	tree Mrs Fidge	
garden	Mr Lee	
bridge	Mr Dares	
pool	Mrs Yin	
stairs	Mrs Yule	

Write some words to rhyme with these:

	/	
cat		
pig		
me		
bin		
	· · ·	1

Stick this chart in your book.

Cloze Passage:

I beg _____ pardon, Mrs Harden, there's a _____ in your garden. Excuse _____, Mr Lee, there's a giant up your _____. I _____ your pardon, Mrs Fidge, there's a troll under your _____.

Use these words to fill in the passage:

beg	fairy	your
tree	me	bridge

Cloze Passage:

I beg ______ pardon, Mrs Harden, there's a ______ in your garden. Excuse me, Mr Lee, there's a giant up your _____. I _____ your pardon, Mrs Fidge, there's a troll under your _____. Excuse _____, Mr Dares, there's a ghost on your _____. I beg your _____, Mrs Yule, there's a bunyip by your _____. Excuse me, Mrs Yin, there's a ______ in your bin.

Use these words to fill in the passage:


beg	pool	your	meanie	stairs
tree	me	bridge	fairy	pardon

Comprehension:

Who was in the garden?	
Where was the giant?	
Who was under the bridge? _	
Who was painting?	
What was Mrs Yule doing?	
Where was the meanie?	

Use these words to fill in the answers:

Up a tree	A fairy	Cooking
Mr Dares	In the bin	A troll



© www.teachyourchildrenwell.com.au

Sentence Sequencing:

I beg your pardon, Mrs Fidge, there's a troll under your bridge. I beg your pardon, Mrs Yule, there's a bunyip by your pool. Interruptions! Interruptions! All the day through. Anyone would think we had NOTHING else to do!

I beg your pardon, Mrs Harden, there's a fairy in your garden.

Excuse me, Mrs Yin, there's a meanie in your bin.

Excuse me, Mr Lee, there's a giant up your tree.

Excuse me, Mr Dares, there's a ghost on your stairs.

Cut out and paste these sentences in the right order in your book.